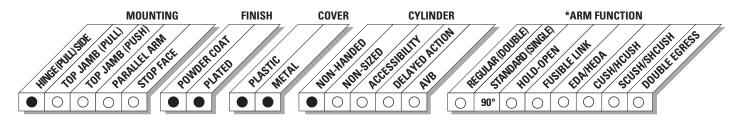


The 4000T is a heavy duty closer to reliably control fire and smoke barrier doors with maximum swing of 90°. Designed for use with an SEM 7850 wall magnet.

| Certifications | Grade 1 - ANSI A156.4, UL 10C, ADA, 100 Hour Salt Spray, Meets BAA - Buy American Act | Cover | Plastic, StandardMetal, Optional |
|-------------------|---|---------------------------------|--|
| | | Fasteners | Wood and machine screw pack |
| Body Construction | Cast Iron Body Full Complement Bearing 1-1/2" Diameter Piston 3/4" Diameter Double Heat Treated Pinion Journal | Mounting | In a wall pocket, hinge side |
| | | Arms | Standard Arm and Track with Roller |
| | | Finishes/Colors/ Powder Coat | Aluminum (689) Statuary Bronze (690) Light Bronze (691) Black (693) |
| Fluid | All Weather Fluid | | Dark Bronze (695) |
| Handing | Non-Handed | | Brass (696)Custom colors optional |
| Size | Sized 3 or 4 | | Optional SRI primer - powder coat only Optional plated finishes |
| Warranty | 30 years | | |

Special Templates Customized installation templates or products may be available to solve unusual applications. Contact LCN Product Support for assistance.



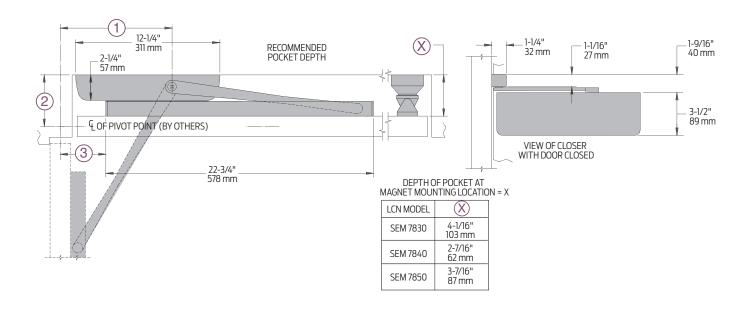
AVAILABLENOT AVAILABLE

^{*} Maximum opening/hold-open point with standard template.

4000T Series

Mounting details

Wall pocket mounting



| Butt Hinges | Pocket Pivot, Total Door Hinge or Center Pivot are door mounting options Should not exceed 5" (127 mm) | |
|-----------------|--|--|
| Pocket Depth | See above table for distance required between door and closer mounting location This dimension is measured from the cylinder mounting surface to the pull side face of the door at 90° | |
| Wall Magnet | SEM 7850 is recommended. Use of other magnets may require special construction to alter the depth of the pocket at the magnet location See Fire Life Safety Section | |
| Dimension 1 | The distance from the centerline of the closer shaft to the centerline of the hinge or pivot For pocket pivot or total door hinge, 9-1/2" (241 mm) For butt hinge 8" (203 mm) For center pivot 10" (254 mm) | |
| Dimension 2 | The distance from the centerline of the pivot or hinge to the cylinder mounting surface For pocket pivot 4-1/2" (114 mm) For total door hinge 3-7/8" (98mm) For butt hinge 2-7/8" (73 mm) For center pivot 4-1/2" (114 mm) | |
| Dimension 3 | The distance from the centerline of the pivot or hinge to end of the track For pocket pivot or total door hinge, 3-7/8" (98mm) For butt hinge 2-3/8" (60mm) For center pivot 4-5/8" (117mm) | |
| Maximum Opening | Templating allows 90° only Hold-open point 90° with magnet | |

Notes:

- · Cylinder mounts on wall
- · Track mounts on hinge side of door




Cylinder



4003(4)T-3071 Cast Iron Cylinder Assembly

- Non-handed
- Standard

Covers



4000T-72 Plastic Cover

- Non-handed
- Standard



4000T-72MC Metal Cover

- Handed
- Required for plated and custom powder coat finishes
- Optional

Arm



4000T-3077T Standard Arm

- Non-handed
- Roller not included with arm

Tracks



4000T-3038 Standard Track

- Non-handed
- Non hold-open
- Will not accept hold-open clip or bumper assembly
- Standard





4000T-3034 Track Roller

- Quiet, low friction roller assembly
- Shoulder Dimension "X" = 1/8" (3 mm)



4000T Series

Ordering Information

How-to-order 4000T Series closers

1. Select cylinder size

- □4003T
- □4004T

2. Select finish

☐ Standard Powder Coat _____ Aluminum, Dark Bronze, Statuary, Light Bronze, Black, Brass

Closer will be shipped with:

- Standard cylinder
- Standard cover
- Standard arm
- Track roller
- Standard track
- Self-reaming and tapping screws unless options listed below are selected.

Closer options

Cover

☐ Metal (MC)

Finish

- □ Custom Powder Coat (RAL) _____ (handed metal cover required) □ Plated Finish, US ____ (handed metal cover required)
- ☐ SRI primer (use with powder coat finishes only)

Specify Screw Packs

- ☐ TB*, Wood & Machine Screw (TBWMS)
- ☐ TORX Machine Screw (TORX)
- ☐ TB* & TORX Machine Screw (TBTRX)
 - * Specify door thickness if other than 1-3/4".

Special Template

□ ST-____

Table of sizes

- Select closer based on width of door
- 4000T Series cylinders available in size 3 or 4
- Closing power of 4000T Series closers is not adjustable

Interior door width



