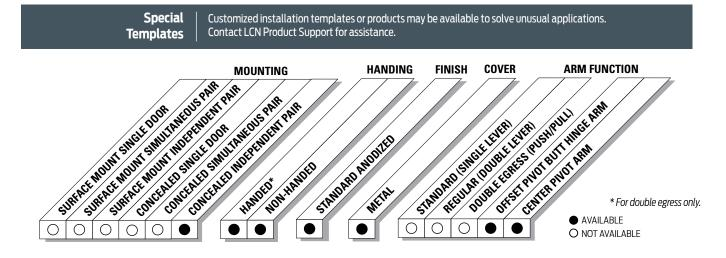


The 2860 SENIOR SWING by LCN is an ADA door operator that is a two-in-one swing door operator. SENIOR SWING operator when activated, opens doors automatically for wheelchair access, yet allows for manual operation for regular pedestrian traffic.

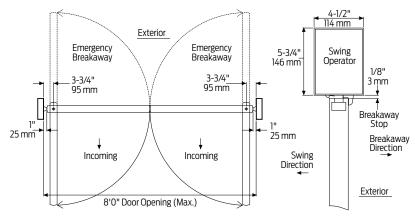
Certifications	Grade 1 - ANSI A156.19, UL325/228, UL1998, ADA, 100 Hour Salt Spray, Meets BAA - Buy American Act
Handing	Handed
Door Width	<ul> <li>Minimum combined door with 52" - 96"</li> <li>Simultaneous pair - width per leaf 26" minimum to 48" maximum</li> </ul>
Warranty	2 years

Fasteners	Wood and machine screw packs				
Mounting	Independent pair, overhead concealed, center pivot, offset pivot, butt hinge				
Arms	Offset Pivot Arm or Center Pivot Arm				
Finishes/Colors/ Powder Coat	<ul><li>Anodized Aluminum</li><li>Anodized Dark Bronze</li></ul>				

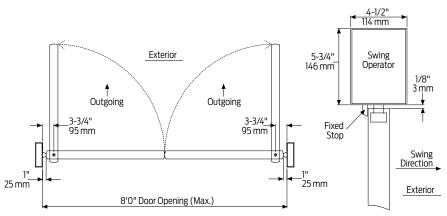


# Mounting details

Concealed Independent Pair



Center pivot, emergency breakaway, pull Shown w/ 3-3/4" pivot



Center pivot, fixed stop, push Shown w/ 3-3/4" pivot

Head Frame	Minimum 65" (L) x 5 3/4" (H) x 4 1/2" (W) (1651 mm x 146 mm x 114 mm)		
Top Rail	Minimum 2" (51 mm)		
Opening and Closing Time	<ul> <li>Variable by adjustments to the electronic control box</li> <li>Maximum hold open time adjustable up to approximately 32 seconds.</li> </ul>		
Door Stop	Required for each door panel		
System Diagram	See "AUTOMATIC OPERATORS" section page 51 for typical system wiring and page 53 for electrical data		
Maximum Opening	Template allows 90 degree power opening and 90 degree manual opening		

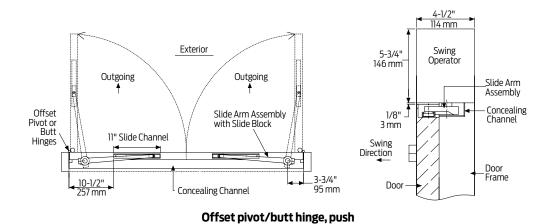
### Note:

- · Push N' Go permits non-switch activation with power boosts providing additional latching force
- $\cdot \textit{Electromechanical unit with microprocessor control}$
- · Digital keypad for easy setup
- · 72" header length is standard. Specify other length 65" 98" max. Consult factory with this option
- · Adjustable hold time of 1-32 seconds
- · Actuators available separately, see pages 115-131



Mounting details

Concealed Independent Pair



Head Frame	Minimum 65" (L) x 5-3/4" (H) x 4-1/2" (W) (1651 mm x 146 mm x 114 mm)		
Top Rail	Minimum 2" (51 mm)		
Opening and Closing Time	<ul> <li>Variable by adjustments to the electronic control box</li> <li>Maximum hold open time adjustable up to approximately 32 seconds</li> </ul>		
Door Stop	Required for each door panel		
System Diagram	See "AUTOMATIC OPERATORS" section page 51 for typical system wiring and page 53 for electrical data		
Maximum Opening	Template allows 90 degree power opening and 90 degree manual opening		

### Notes:

· Offset pivot installations require a bottom pivot and two intermediate pivots

Push N' Go permits non-switch activation with power boosts providing additional latching force

Electromechanical unit with microprocessor control

Digital keypad for easy setup

72" header length is standard. Specify other length 65" - 98" max. Consult factory with this option

Optional fixed (POS) or breakaway stop (BKY) available (center pivot arm)

Header lengths 70" - 98" max with either POS or BKY

Adjustable hold time of 1-32 seconds

Actuators available separately, see pages 115-131

Accessories

### **Motor Gearbox**



2860-3454 Motor gearbox

- Senior swing
- Handed
- Driving mechanism for operator
- Provides maximum 15 lbs opening force

### **Mount Brackets**



2860-375 **Mounting Bracket** 

- Motor gearbox mounting bracket for 3-3/4" offset pivot, butt hinge or center pivot with finger guard installations
- Front bracket



2860-275 Mounting Bracket

- Motor gearbox mounting bracket for 2-3/4" center pivot installations
- Front bracket



2860-3018 **Rear Mounting Bracket** 

- Motor gearbox mounting bracket
- Rear bracket

# **Control Box**



2860-3462 Control box

 Electronic controlling device for Senior Swing

# Header



2860-3572HL **Mounting Header** 

- Pair door, two operators
- Specify length 65" to 98" maximum
- Standard

# **End Cap**



2860-334 **Header End Caps** 

With openings for wiring

# **Arms**

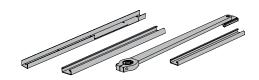


### 2860-3077CP Center Pivot Arm

- Center pivot installations only
- Used with overhead concealed operators and center pivoted doors

# 2860-30770P Offset Pivot Arm

- Offset pivot or butt hung installations only
- Used with overhead concealed operators



### 2860-30770PCM Offset Pivot Arm Assembly

- Offset arm with track and concealing channel
- Includes 3072 Concealing Channel, 168 Slide Channel and 30770P offset pivot arm

## **Channels**



### 2860-3072 Concealing Channel

- Used to conceal arm in overhead concealed applications
- For offset pivot installations only
- If ordering separately specify length and hand



### 2860-168 Slide Channel

- Offset pivot or butt hinge installations only
- Mounts in top rail of door
- Allows arm to slide

### **Installation Accessories**



### 2860-384B Door Stop Breakaway

- Allows in-swinging door to swing out in case of emergency
- For center pivoted installations only



2860-384F Door Stop Fixed

- Prevents out-swinging door from swinging in
- For center pivoted installations only

# **Pivots**



### 2860-3107 Bottom Pivot Assembly

- Includes pivot body, pivot post and bottom pivot plate
- For overhead concealed, center pivoted installations
- Includes: 2860-107, 2860-110 and 2860-117



### 2860-107 Bottom Pivot Body

 Pivot body for center pivoted installations



### 2860-12 Filler Plate Blank

Completes length of header box



### 2860-11A Spindle Plate

- Hides bottom of motor gearbox
- Completes header box
- Cutout allows for motor gearbox shaft
- For 2-3/4" center pivot installations



### 2860-110 Pivot Post

 Connects pivot body to bottom pivot plate for center pivoted installations



2860-117 Bottom Pivot Plate

 Applied to floor for center pivoted installations



### 2860-11B Spindle Plate

- Hides bottom of motor gearbox
- Completes header box
- Cutout allows for motor gearbox shaft
- For 3-3/4" offset pivot, butt hinge or center pivot with finger guard installations



Ordering Information

	Н	ow-	to-o	rder	28	60	Ser	ies
--	---	-----	------	------	----	----	-----	-----

### Select installation type

□2863

### Specify arm

- ☐ 3-3/4" (Offset pivoted) Arm (30770P) ☐ 2-3/4" (Center pivoted) Arm (3077CP)
- ☐ 3-3/4" (Center pivoted) Arm (3077CP)

## Specify hand

□RH  $\square$  LH

# Specify header/length

☐ HL\_\_(Specify length 65" to 98")

### Specify finish

☐ Standard Anodized Finish Aluminum or Dark Bronze

### Operator will be shipped with:

- Standard motor gearbox (1 LH & 1 RH)
- Standard control box (2 ea)
- Header (at specified length 72" standard)
- 2-3/4" pivot point
- Wood and machine screw pack unless options listed below are selected.

# **Operator options**

### Stops\*

- ☐ Pair Positive Mechanical Stop (POS)
- ☐ Pair Panic Breakaway Stop (BKY)
  - \*Available with Center Pivoted installations only

# Table of sizes

### Door width



Indicates recommended range of door width for operator. NOTE: For all Senior Swing Series

Independent Pair – Width per leaf 32-1/2" minimum to 48" maximum